

WR-112 Square Type Flange to SMA Female Waveguide to Coax Adapter Operating From 7.05 GHz to 10 GHz, X Band

Waveguide to Coax Adapters Technical Data Sheet

Features

- X Band, 7.05 to 10 GHz Frequency Range
- WR-112 Waveguide Interface with Square Type Flange
- SMA Female Coaxial Interface

 Comprehensive waveguide offerings also include E-Bends, H-Bends, Sections, Filters, Terminations, Couplers, and more.

Description

The PE9884 is a waveguide to coaxial adapter operating in the X band with a 7.05 to 10 GHz frequency range. This adapter offers a WR-112 waveguide interface size coupled with a precision tolerance square Type flange. The PE9884 is constructed of aluminum to ensure durability and repeatable RF performance. The SMA female connector mates with commercially available 2.92mm and 3.5mm connectors. The package is REACH and RoHS compliant.

Configuration

Waveguide Size Flange RF Connector Impedance Body Geometry WR-112 Square Type SMA Female 50 Ohms Right Angle

Electrical Specifications

Description	Minimum	Typical	Maximum	Units
Frequency Range	7.05		10	GHz
VSWR			1.3:1	
Input Power (Peak)			100	Watts


Mechanical Specifications

Size Length Width Height Weight	1.14 in [28.96 mm] 1.88 in [47.75 mm] 1.88 in [47.75 mm] 0.22 lbs [99.79 g]
RF Connector Connector Type Body Material and Plating	SMA Female Stainless Steel
Waveguide Interface Waveguide Type Flange Type Body Material and Plating	WR-112 Square Type Aluminum

Click the following link (or enter part number in "SEARCH" on website) to obtain additional part information including price, inventory and certifications: WR-112 Square Type Flange to SMA Female Waveguide to Coax Adapter Operating From 7.05 GHz to 10 GHz, X Band PE9884

Pasternack Enterprises, Inc. • P.O. Box 16759, Irvine, CA 92623 **Phone:** (866) 727-8376 or (949) 261-1920 • **Fax:** (949) 261-7451 **Sales@Pasternack.com** • Techsupport@Pasternack.com

© 2017 Pasternack Enterprises All Rights Reserved





Pasternack PE9884 WR-T12 7.05-10GHz





WR-112 Square Type Flange to SMA Female Waveguide to Coax Adapter Operating From 7.05 GHz to 10 GHz, X Band

Waveguide to Coax Adapters Technical Data Sheet

PE9884

Environmental Specifications Temperature Operating Range

-40 to +85 deg C

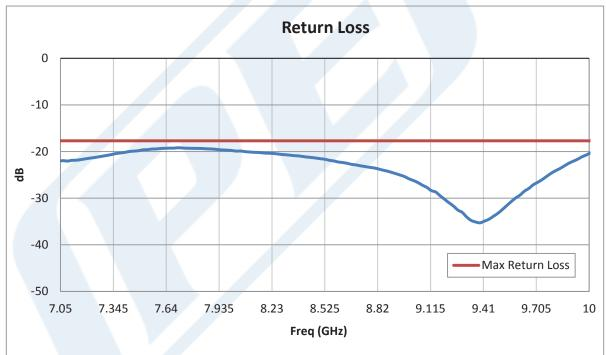
Compliance Certifications (see product page for current document)

Plotted and Other Data

Notes:

• Values at +25 °C, sea level unless stated otherwise

Typical Performance Data



Click the following link (or enter part number in "SEARCH" on website) to obtain additional part information including price, inventory and certifications: WR-112 Square Type Flange to SMA Female Waveguide to Coax Adapter Operating From 7.05 GHz to 10 GHz, X Band PE9884

Pasternack Enterprises, Inc. • P.O. Box 16759, Irvine, CA 92623 **Phone:** (866) 727-8376 or (949) 261-1920 • **Fax:** (949) 261-7451 **Sales@Pasternack.com** • Techsupport@Pasternack.com

ISO 9001 : 2008 Registered

2





WR-112 Square Type Flange to SMA Female Waveguide to Coax Adapter Operating From 7.05 GHz to 10 GHz, X Band

Waveguide to Coax Adapters Technical Data Sheet

PE9884


WR-112 Square Type Flange to SMA Female Waveguide to Coax Adapter Operating From 7.05 GHz to 10 GHz, X Band from Pasternack Enterprises has same day shipment for domestic and International orders. Our RF, microwave and millimeter wave products maintain a 99.4% availability and are part of the broadest selection in the industry.

Click the following link (or enter part number in "SEARCH" on website) to obtain additional part information including price, inventory and certifications: WR-112 Square Type Flange to SMA Female Waveguide to Coax Adapter Operating From 7.05 GHz to 10 GHz, X Band PE9884

URL: https://www.pasternack.com/wr-112-sma-female-waveguide-coax-adapter-7.05-10-ghz-pe9884-p.aspx

The information contained in this document is accurate to the best of our knowledge and representative of the part described herein. It may be necessary to make modifications to the part and/or the documentation of the part, in order to implement improvements. Pasternack reserves the right to make such changes as required. Unless otherwise stated, all specifications are nominal. Pasternack does not make any representation or warranty regarding the suitability of the part described herein for any particular purpose, and Pasternack does not assume any liability arising out of the use of any part or documentation.

© 2017 Pasternack Enterprises All Rights Reserved



PE9884 CAD Drawing

WR-112 Square Type Flange to SMA Female Waveguide to Coax Adapter Operating From 7.05 GHz to 10 GHz, X Band

