



- FPLNFNFAP06 N-Female Connectors Surge and Protected Sides
- FPLNFNMAP06 N-Female Connector Surge Side and N-Male Protected Side
- FPLNMNFAP06 N-Male Connector Surge Side and N-Female Protected Side

FEATURES:

- Broad Band Design
- Excellent Insertion Loss and Return Loss
- DC Pass
- Multi-Strike Capability
- Max Surge Current of 25kA
- Max Power 300W RMS
- RoHS & CE Compliant
- Bulkhead Mounting
- IP67 Rated

APPLICATIONS:

- Public Safety
- Distributed Antenna Systems
- 4G & 5G Communications Systems
- GPS Systems
- Tower Mounted Amplifiers
- Other Wireless Applications that Require DC Pass

RF DC Pass Fine Protector, 400-2700 MHz, Type N, Bulkhead, 6VDC, 25kA - The FPL series is a RF broadband device designed for surge and lightning protection applications where DC Pass is required to power the electronics. The FPL unit offers excellent surge / lightning suppression for distributed antenna systems (DAS), Tower Top amplifiers, GPS applications requiring a DC Pass design. The FPL series demonstrates excellent RF characteristics while offering outstanding surge protection.

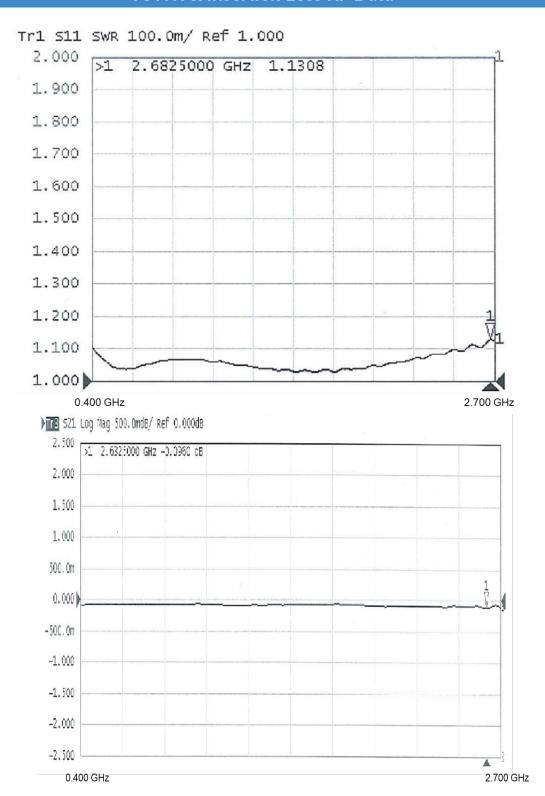
RF Specifications		
Impedance	50 Ω	
Frequency	400 – 2700 MHz	
VSWR/Return Loss	≤1.2:1 Max / 21 dB (Over Frequency Range)	
Insertion Loss	≤0.2dB (Over Frequency Range)	
Maximum RF Power	300W RMS Average	

Transient Specifications				
Protection Circuit	DC Filtered			
Surge Current	IEC 61000-4-5 8/20μs Waveform			
Maximum Surge	25 kA (1x)			
Multi-Strike	15 kA Multiple (10x)			
Turn-on Voltage	±6.5Vdc			
Turn-on Time	4ns for 2kV/ns			
Let-Through Energy	≤100µJ ±20% @10kA 8/20µs Waveform			
Let-Through Voltage	≤20VDC ±20% @10kA 8/20µs Waveform			
DC Characteristics				
Operational Voltage	±6.0Vdc (Max)			
Operational Current	≤4.0A (Continuous)			
DC Resistance	≤0.2 Ω			



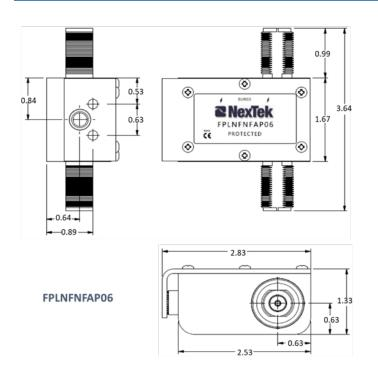


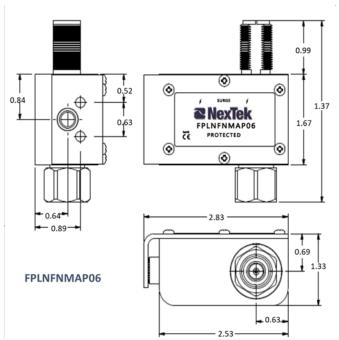
VSWR & Insertion Loss RF Data

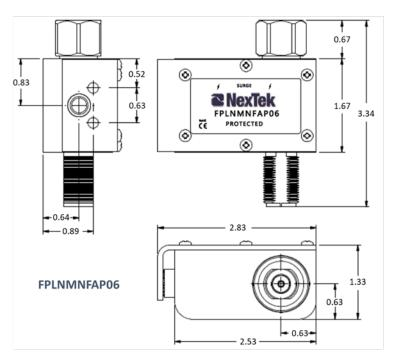




Mechanical Outline & Dimensions









Hardware Kit (included)

Item	Description	Qty
1	5/8"-24 HEX NUT	1
2	5/8" INTERNAL LOCK WASHER	1
3	'O'-RING 019 SILICONE	1
4	SCREW CAP M8 X 1.25 X 10mm	1
5	5/16" EXT TOOTH LOCK WASHER 18-8 SS	1



Material/Finish Specifications

Component	Material	Finish
Outer Parts	Aluminum	Ball Burnish
Connectors	Brass	Tri-Metal
Coupling Nut & Washer	SST	
Center Contact	Be Cu / Brass	Gold
Insulator	PTFE	

Environmental Specifications

Component	Material
Storage / Operational Temp	-50ºC to +85ºC
Ingress Protection Bellcore Weight	IP67 IEC 60529 TA-NWT-000487 0.54 lb. (0.24 kg)
RoHS Compliant	Yes
CE	Yes